JANUARY 19, 2024 AGENDA PACKAGE



2005 PAN AM CIRCLE, SUITE 300 TAMPA. FL 33067

The Oaks at Shady Creek Community Development District

Board of Supervisors

Robin Lush, Chairman Michelle LeBeau-Elrod, Vice Chairperson John Bentley Assistant Secretary Amy Brown, Assistant Secretary Vivian Rothstein, Assistant Secretary District Staff

Gene Roberts, District Manager John Vericker, District Counsel Phil Chang, P.E., District Engineer

Meeting Agenda

Friday, January 19, 2024 at 10:00 A.M.

All cellular phones and pagers must be turned off during the meeting. Please let us know at least 24 hours in advance if you are planning to call into the meeting

Join Zoom:

https://us06web.zoom.us/j/88287031923?pwd=jgaCzVMxcAB3bYchtsv8wBnaV6EnQk.1 Call In Number: 1 305 224 1968 Meeting ID: 882 8703 1923 Passcode: 193626

REGULAR MEETING OF BOARD OF SUPERVISORS

- 1. CALL TO ORDER/ROLL CALL
- 2. BUSINESS ITEMS
- 3. CONSENT AGENDA
 - A. Consideration of Meeting Minutes for the Regular Meeting on December 15, 2023
 - B. Consideration of Operation and Maintenance Expenditures November 2023
 - C. Acceptance of the Financials and Approval of the Check Register for November 2023
- 4. STAFF REPORTS
 - A. District Counsel
 - B. District Manager
 - C. District Engineer
- 5. BOARD OF SUPERVISORS REQUESTS AND COMMENTS
- 6. ADJOURNMENT

*Next regularly scheduled meeting is February 16, 2024 at 10:00 A.M.

Third Order of Business

3A.

MINUTES OF MEETING THE OAKS AT SHADY CREEK COMMUNITY DEVELOPMENT DISTRICT

1 2	The regular meeting of the Board of Su	pervisors of The Oaks at Shady Creek Community					
3	Development District was held on Friday, December 15, 2023 and called to order at 10:02 a.m. at						
4	the Carlton Lakes Clubhouse located at 11404 C	Carlton Fields Dr., Riverview, FL 33579.					
5							
6	Present and constituting a quorum were:						
7	D 1' T 1						
8	Robin Lush	Chairperson (via Zoom)					
9	Michelle LeBeau-Elrod	Vice Chairperson					
10	John Bentley	Assistant Secretary					
11 12	Amy Brown Vivian Rothstein	Assistant Secretary					
13	vivian Romstein	Assistant Secretary					
13	Also present was:						
15	Also present was.						
16	Gene Roberts	District Manager					
17	Gene Roberts	District Manager					
18							
19	<i>y y y</i>						
20	FIRST ORDER OF BUSINESS	Call to Order/Roll Call					
21	Mr. Roberts called the meeting to order and, a qu						
22	Wir. Roberts canca the infecting to order and, a quorum was established.						
23	SECOND ORDER OF BUSINESS Business Items						
24	There being none, the next order of business follo						
25	5						
26	THIRD ORDER OF BUSINESS	Consent Agenda					
27	A. Consideration of Minutes for the Re	gular Meeting on November 17, 2023					
28							
29	On MOTION by Ms. Brown sec	conded by Ms. Rothstein, with all in					
30		nber 17, 2023 Regular Meeting were					
31	approved. 5-0						
32	<u>-</u>						
33	B. Consideration of Operation and Mai	ntenance Expenditures October 2023					
34	• This item was approved at the No	ovember 17, 2023 meeting.					
35	11	,					
36	C. Acceptance of the Financials and Ap	proval of the Check Register for October 2023					
37	 The Report was presented, a copy 	of which was included in the agenda package.					
38	1 1 / 12						
	EQUIPTIT ODDED OF DUCINESS	C4aff Danauta					
39 40	FOURTH ORDER OF BUSINESS	Staff Reports					
40 41							
41	A. District Counsel						
	B. District Manager						
42 43		husiness followed					

December 15, 202	23	The Oaks at Shady Creek CDD
FIFTH ORDER	OF BUSINESS	Board of Supervisors' Requests and Comments
The following req	uests or comments were address	
• Th	e Board is dissatisfied with the	e quality of the holiday decorations at the entrance.
• Ar	nnuals at the entrance are in po	or condition.
• Sp	anish moss needs to be remove	ed from the elm trees across the street from the
Ar	nenity Center.	
• Pri	icing should be provided regard	ding the addition of permanent white lights at the
en	trance sign.	
SIXTH ORDER There being no fur		Adjournment
	n MOTION by Mr. Bentley so in favor, the meeting was adjo	econded by Ms. LeBeau-Elrod, with burned. 5-0
Gene Roberts		bin Lush
District Manager	C1	airperson

3B.

THE OAKS AT SHADY CREEK CDD

Summary of Operations and Maintenance Invoices

Vendor	Invoice/Account Number	Amount	Vendor Total	Comments/Description
Monthly Contract				
INFRAMARK LLC	104231	\$3,287.50		DISTRICT INVOICE OCTOBER 2023
INFRAMARK LLC	104771	\$3,287.50	\$6,575.00	DISTRICT INVOICE NOVEMBER 2023
MAINSCAPE	1294589	\$5,028.47		LANDSCAPE MAINT NOVEMBER 2023
Monthly Contract Subtotal		\$11,603.47		
Variable Contract				
AMY BROWN	AB 111723	\$200.00		SUPERVISOR FEE - 11/17/23
JOHN FRANK BENTLEY	JB 111723	\$200.00		SUPERVISOR FEE - 11/17/23
MICHELLE J. LEBEAU-ELROD	ME 111723	\$200.00		SUPERVISOR FEE - 11/17/23
ROBIN M. LUSH	RL 111723	\$200.00		SUPERVISOR FEE - 11/17/23
STRALEY ROBIN VERICKER	23845	\$243.50		GENERAL CONSULTING - PROFESSIONAL SERVICES THRU - 10/15/23
VIVIAN ROTHSTEIN	VR 111723	\$200.00		SUPERVISOR FEE - 11/17/23
Variable Contract Subtotal		\$1,243.50		
Utilities				
BOCC	9919 111723 ACH	\$85.51		WATER SERVICE - 10/17/23-11/14/23
Utilities Subtotal		\$85.51		
Regular Services				
MAINSCAPE	1295047	\$188.37		IRRIGATION REPAIRS
POOP 911	7594151	\$172.25		DOG STATIONS
THE OAKS AT SHADY CREEK CDD	10312023-1	\$3,476.95		SERIES 2015 FY23 TAX DIST ID 642 EXCESS FEES
THE OAKS AT SHADY CREEK CDD	11082023-1	\$3,970.61		SERIES 2015 FY24 TAX DIST ID 644
THE OAKS AT SHADY CREEK CDD	11172023-1	\$21,167.99	\$28,615.55	SERIES 2015 FY24 TAX DIST ID 646
Regular Services Subtotal		\$28,976.17		
Additional Services				
CARLTON LAKES CDD	CL 110723	\$50.00		CLUBHOUSE - OCTOBER BOARD MEETING
ILLUMINATIONS HOLIDAY LIGHTING	193923 DEP	\$3,000.00		CHRISTMAS LIGHTS - DEPOSIT
Additional Services Subtotal		\$3,050.00		
TOTAL		\$44,958.65		

THE OAKS AT SHADY CREEK CDD	
Summary of Operations and Maintenance Invoices	

	Vendor	Invoice/Account Number	Amount	Vendor Total	Comments/Description
ı					

Vendor	Number	Amount	•
Approved (with any necessary revision	ns noted):		
Signature:		_	
Title (Check one):			
[] Chariman [] Vice Chariman [] /	Assistant Secretary		



2002 West Grand Parkway North Suite 100 Katy, TX 77449

BILL TO

The Oaks at Shady Creek CDD 2005 Pan Am Cir Ste 300 Tampa FL 33607-6008 United States

Services provided for the Month of: October 2023

#104231
CUSTOMER ID
C2315

PO#

DATE 10/31/2023 NET TERMS Net 30 DUE DATE 11/30/2023

INVOICE

DESCRIPTION	QTY	UOM	RATE	MARKUP	AMOUNT
District Management	1	Ea	2,812.50		2,812.50
Website Maintenance / Admin	1	Ea	125.00		125.00
Dissemination Services	1	Ea	350.00		350.00
Subtotal					3,287.50

Subtotal	\$3,287.50
Tax	\$0.00
Total Due	\$3,287.50

Remit To: Inframark LLC, PO BOX 733778, Dallas, Texas, 75373-3778

To pay by Credit Card, please contact us at 281-578-4299, 9:00am - 5:30pm EST, Monday – Friday. A surcharge fee may apply.

To pay via ACH or Wire, please refer to our banking information below:
Account Name: INFRAMARK, LLC
ACH - Bank Routing Number: 111000614 / Account Number: 912593196
Wire - Bank Routing Number: 021000021 / SWIFT Code: CHASUS33 / Account Number: 912593196

Please include the Customer ID and the Invoice Number on your form of payment.



2002 West Grand Parkway North Suite 100 Katy, TX 77449

BILL TO

The Oaks at Shady Creek CDD 2005 Pan Am Cir Ste 300 Tampa FL 33607-6008 United States

Services provided for the Month of: November 2023

INVOICE

#104771

CUSTOMER ID

C2315

PO#

DATE
11/20/2023
NET TERMS
Net 30
DUE DATE

12/20/2023

DESCRIPTION	QTY	UOM	RATE	MARKUP	AMOUNT
District Management	1	Ea	2,812.50		2,812.50
Website Maintenance / Admin	1	Ea	125.00		125.00
Dissemination Services	1	Ea	350.00		350.00
Subtotal					3,287.50

Subtotal	\$3,287.50
Тах	\$0.00
Total Due	\$3,287.50

Remit To: Inframark LLC, PO BOX 733778, Dallas, Texas, 75373-3778

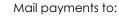
To pay by Credit Card, please contact us at 281-578-4299, 9:00am - 5:30pm EST, Monday – Friday. A surcharge fee may apply.

To pay via ACH or Wire, please refer to our banking information below:
Account Name: INFRAMARK, LLC
ACH - Bank Routing Number: 111000614 / Account Number: 912593196
Wire - Bank Routing Number: 021000021 / SWIFT Code: CHASUS33 / Account Number: 912593196

Please include the Customer ID and the Invoice Number on your form of payment.

11/1/2023

11/1/2023





Mainscape

13418 Britton Park Road Fishers, IN 46038 (800) 481-0096 FAX (317) 577-3161 www.mainscape.com

Invoice Information					
	Invo	ice i	ntor	mat	ıor

 Invoice Number
 1294589

 Payment Due
 12/1/2023

Terms Net 30 Days

Contract ID 67747

Work Order ID

Invoice Date

Billing Address

THE OAKS AT SHADY CREEK CDD c\o INFRAMARK
2005 PAN AM CIRCLE, SUITE 300
TAMPA, FL 33607

	Invoice Summary			
Service Type	PO#	Price	Sales Tax	Amount Due
NOVEMBER 2023 INSTALLMENT		\$5,028.47	\$0.00	\$5,028.47

TERMS: 2% per month will be charged on past due accounts. Any cost, including reasonable attorneys fees, incurred in the collection of this contract are to be paid by the purchaser.

Please remit top portion of invoice with payment

Invoice Date



13418 Britton Park Road Fishers, IN 46038 (800) 481-0096 FAX (317) 577-3161 www.mainscape.com
 Invoice Number
 1294589

 Payment Due
 12/1/2023

Terms Net 30 Days

Billing Address

THE OAKS AT SHADY CREEK CDD c\o INFRAMARK 2005 PAN AM CIRCLE, SUITE 300 TAMPA, FL 33607

Service Location

THE OAKS AT SHADY CREEK CDD 10805 PURPLE MARTIN BLVD RIVERVIEW, FL 33579

Invoice Detail

<u>Description</u>	<u>PO#</u>	Invoice Amount
2023-2024 LANDSCAPE MAINTENANCE (November 2023 Installment)		\$5,028.47
	Tax Amount	\$0.00
	Invoice Amount Due	\$5.028.47

Questions or concerns about your bill, please contact Customer Service at **1-800-481-0096** or email **customerservice@mainscape.com**. Feel free to pay your invoice online at www.mainscape.com. Fees may apply.

The Oaks at Shady Creek CDD MEETING DATE: November 17, 2023

DMS Staff Signature

AB111723

SUPERVISORS	CHECK IF IN ATTENDANCE	STATUS	PAYMENT AMOUNT
Michelle LeBeau-Elrod	1	Salary Accepted	\$200.00
Robin Lush	/	Salary Accepted	\$200.00
Amy Brown	/	Salary Accepted	\$200.00
John Bentley	/	Salary Accepted	\$200.00
Vivian Rothstein	/	Salary Accepted	\$200.00

The Oaks at Shady Creek CDD MEETING DATE: November 17, 2023

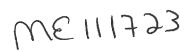
DMS Staff Signature



SUPERVISORS	CHECK IF IN ATTENDANCE	STATUS	PAYMENT AMOUNT
Michelle LeBeau-Elrod	1	Salary Accepted	\$200.00
Robin Lush	/	Salary Accepted	\$200.00
Amy Brown	/	Salary Accepted	\$200.00
John Bentley	/	Salary Accepted	\$200.00
Vivian Rothstein	/	Salary Accepted	\$200.00

The Oaks at Shady Creek CDD
MEETING DATE: November 17, 2023

DMS Staff Signature



SUPERVISORS	CHECK IF IN ATTENDANCE	STATUS	PAYMENT AMOUNT
Michelle LeBeau-Elrod		Salary Accepted	\$200.00
Robin Lush	/	Salary Accepted	\$200.00
Amy Brown	/	Salary Accepted	\$200.00
John Bentley	/	Salary Accepted	\$200.00
Vivian Rothstein	/	Salary Accepted	\$200.00

The Oaks at Shady Creek CDD MEETING DATE: November 17, 2023

DMS Staff Signature _



SUPERVISORS	CHECK IF IN ATTENDANCE	STATUS	PAYMENT AMOUNT
Michelle LeBeau-Elrod	1	Salary Accepted	\$200.00
Robin Lush	/	Salary Accepted	\$200.00
Amy Brown	/	Salary Accepted	\$200.00
John Bentley	/	Salary Accepted	\$200.00
Vivian Rothstein	/	Salary Accepted	\$200.00

Straley Robin Vericker

1510 W. Cleveland Street

Tampa, FL 33606 Telephone (813) 223-9400 Federal Tax Id. - 20-1778458

The Oaks at Shady Creek CDD c/o Inframark 2005 PAN AM CIRCLE, SUITE 300 Tampa, FL 33607 November 07, 2023
Client: 001450
Matter: 000001
Invoice #: 23845

Page: 1

RE: General

For Professional Services Rendered Through October 15, 2023

SERVICES

Date	Person	Description of Services	Hours	Amount
10/2/2023	JMV	REVIEW COMMUNICATION FROM S. CHAVEZ RE: CDD AUDIT; DRAFT EMAIL TO S. CHAVEZ.	0.3	\$106.50
10/10/2023	JMV	REVIEW CDD AUDIT UPDATE NOTICE; PREPARE DISTRICT COUNSEL RESPONSE.	0.3	\$106.50
10/13/2023	WAS	COMMUNICATIONS WITH DISTRICT MANAGER REGARDING AGENDA PACKAGE FOR BOARD OF SUPERVISORS MEETING.	0.1	\$30.50
		Total Professional Services	0.7	\$243.50

November 07, 2023 Client: 001450 Matter: 000001 Invoice #: 23845

Page: 2

Total Services \$243.50
Total Disbursements \$0.00

 Total Current Charges
 \$243.50

 Previous Balance
 \$122.00

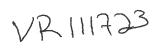
 Less Payments
 (\$122.00)

 PAY THIS AMOUNT
 \$243.50

Please Include Invoice Number on all Correspondence

The Oaks at Shady Creek CDD MEETING DATE: November 17, 2023

DMS Staff Signature



SUPERVISORS	CHECK IF IN ATTENDANCE	STATUS	PAYMENT AMOUNT
Michelle LeBeau-Elrod	_	Salary Accepted	\$200.00
Robin Lush	/	Salary Accepted	\$200.00
Amy Brown	/	Salary Accepted	\$200.00
John Bentley	/	Salary Accepted	\$200.00
Vivian Rothstein	/	Salary Accepted	\$200.00





CUSTOMER NAME THE OAKS AT SHADY CREEK CDD

ACCOUNT NUMBER 7015729919

11/17/2023 12/08/2023

DUE DATE

BILL DATE

Service Address: 14099 TROPICAL KINGBIRD WAY

S-Page 1 of 1

METER	PREVIOUS	PREVIOUS	PRESENT	PRESENT	CONSUMPTION	READ	METER
NUMBER	DATE	READ	DATE	READ		TYPE	DESCRIPTION
53984411	10/17/2023	28469	11/15/2023	28476	700 GAL	ACTUAL	WATER

Service Address Charges

Customer Service Charge \$5.63 Purchase Water Pass-Thru \$2.11 Water Base Charge \$77.10 Water Usage Charge \$0.67

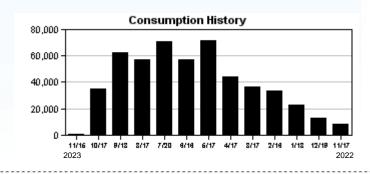
Summary of Account Charges

Previous Balance \$218.68 Net Payments - Thank You \$-218.68 **Total Account Charges** \$85.51

AMOUNT DUE \$85.51

Important Message

This account has ACH payment method





Make checks payable to: BOCC

ACCOUNT NUMBER: 7015729919



ELECTRONIC PAYMENTS BY CHECK OR

Automated Payment Line: (813) 276 8526 Internet Payments: HCFLGov.net/WaterBill Additional Information: HCFLGov.net/Water



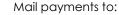
THANK YOU!

THE OAKS AT SHADY CREEK CDD 2005 PAN AM CIR STE 300 TAMPA FL 33607-6008

1.657 8

DUE DATE	12/08/2023
AMOUNT DUE	\$85.51
AMOUNT PAID	

1655532





Mainscape

13418 Britton Park Road Fishers, IN 46038 (800) 481-0096 FAX (317) 577-3161 www.mainscape.com

Invoice Information

Invoice Number	1295047
Payment Due	11/30/2023
Invoice Date	10/31/2023
Terms	Net 30 Days
Contract ID	64092

Billing Address

THE OAKS AT SHADY CREEK CDD c\o INFRAMARK
2005 PAN AM CIRCLE, SUITE 300
TAMPA, FL 33607

	Invoice Summary			
Service Type	PO#	Price	Sales Tax	Amount Due
IRRIGATION SERVICES - REPAIR		\$188.37	\$0.00	\$188.37

Work Order ID

TERMS: 2% per month will be charged on past due accounts. Any cost, including reasonable attorneys fees, incurred in the collection of this contract are to be paid by the purchaser.

Please remit top portion of invoice with payment



13418 Britton Park Road Fishers, IN 46038 (800) 481-0096 FAX (317) 577-3161 www.mainscape.com
 Invoice Number
 1295047

 Payment Due
 11/30/2023

 Invoice Date
 10/31/2023

 Terms
 Net 30 Days

 Complete Date
 10/31/2023

Billing Address

THE OAKS AT SHADY CREEK CDD c\o INFRAMARK 2005 PAN AM CIRCLE, SUITE 300 TAMPA, FL 33607

Service Location

THE OAKS AT SHADY CREEK CDD 10805 PURPLE MARTIN BLVD RIVERVIEW, FL 33579

Invoice Detail

DescriptionPO#Invoice AmountIRRIGATION SERVICES - REPAIR\$188.37

PARK- ZONE 1- REPLACED SOLENOID- ZONE 3- REPAIRED CUT DRIP LINE- PLAYGROUND- ZONE 6- REPLACED BROKEN 6" SPRAY- ZONE 7- REPLACED BROKEN MICRO DRIP-

NonTaxable Sales	\$188.37
Taxable Sales	\$0.00
Tax Amount	\$0.00
Invoice Amount Due	\$188.37

Questions or concerns about your bill, please contact Customer Service at **1-800-481-0096** or email **customerservice@mainscape.com**. Feel free to pay your invoice online at www.mainscape.com. Fees may apply.

Mainscape's terms and conditions are incorporated herein, and supersede any provisions herein that are inconsistent with those terms and conditions. See http://www.mainscape.com/termsandconditions

POOP 911 PO BOX 844482 Dallas, TX 75284-4482 877-766-7911

Service Slip/Invoice

INVOICE: 7594151 DATE: 10/24/2023 ORDER: 7594151

[132872] Bill To:

> The Oaks at Shady Creek CDD C/O Inframark 13956 US-301 RIVERVIEW, FL 33579

Work Location:

[132872] 813-397-5120

The Oaks at Shady Creek CDD C/O Inframark 13956 US-301 RIVERVIEW, FL 33579

Work Date	Time	Target Pest	Technici	an		Time In
10/24/2023			BLAKEV	٧	Blake Wanecski	02:23 PM
Purch	nase Order	Terms	Last Service	Map C	ode	Time Out
			10/24/2023		<u>'</u>	02:23 PM

Service	Descripti	on	Price
SPECPRICE	5 stations emptied/filled		\$172.2
		SUBTOTAL	\$172.25
		TAX	\$0.00
		AMT. PAID	\$0.00
		TOTAL	\$172.25

CHECK REQUEST FORM The Oaks at Shady Creek

Date: 11/7/2023

Invoice#: 10312023-1

Vendor#: V00015

Vendor Name: The Oaks at Shady Creek

Pay From: Truist Acct# 3422

Description: Series 2015 - FY 23 Tax Dist. ID 642 excess fees

Code to: 203.103200.1000

Amount: \$3,476.95

11/7/2023

Requested By: Teresa Farlow

THE OAKS AT SHADY CREEK CDD

DISTRICT CHECK REQUEST

Today's Date	10/31/2023
Check Amount	<u>\$3,476.95</u>
Payable To	The Oaks at Shady Creek CDD
Check Description	Series 2015 - FY 23 Tax Dist. ID 642/excess fees
Special Instructions	Do not mail. Please give to Eric
(Please attach all suppor	rting documentation: invoices, receipts, etc.) Eric
	Authorization
DM	
Fund 001	
G/L <u>20702</u>	
Object Code	

Date

Chk

THE OAKS AT SHADY CREEK CDD

TAX REVENUE RECEIPTS AND TRANSFER SCHEDULE Fiscal Year 2023, Tax Year 2022

Dollar

	Amounts	Fiscal Year 2023 Percentages	rcentages
Net O&M	\$ 289,109.78	40.27%	0.402700
Net DS 15	\$ 428,875.00	59.73%	0.597300
Net Total	717,984.78	100.00%	1.000000

		40.27% Raw Numbers	40.27% Rounded	S9.73%	59.73% Rounded			
Date Received	Amount Received	Operations Revenue	Operations Revenue	2015 Debt Service Revenue	2015 Debt Service Revenue	Proof	Date Transferred / Distribution ID	Notes / CDD check #
11/3/2022	4,726.78	1,903.32	1,903.32	2,823.46	2,823.46		595	2055
11/16/2022	31,500.08	12,684.09	12,684.09	18,815.99	18,815.99	.	598	2055
11/22/2022	11,812.54	4,756.54	4,756.54	7,056.00	7,056.00		599	2068
11/28/2022	39,375.09	15,855.10	15,855.10	23,519.99	23,519.99	,	009	2068
12/6/2022	600,470.33	241,790.43	241,790.43	358,679.90	358,679.90	1	602	2062
12/13/2022	5,926.77	2,386.52	2,386.52	3,540.25	3,540.25	,	604	2081
1/5/2023	4,974.54	2,003.09	2,003.09	2,971.45	2,971.45	•	909	2091
1/5/2023	303.95	122.39	122.39	181.56	181.56			
2/3/2023	4,019.55	1,618.55	1,618.55	2,401.00	2,401.00	١.	610	2094
4/5/2023	10,396.70	4,186.42	4,186.42	6,210.28	6,210.28	1	616	2124
6/6/2023	2,112.31	850.56	850.56	1,261.75	1,261.75		624	2145
6/16/2023	4,224.62	1,701.12	1,701.12	2,523.50	2,523.50	1	626	2145
7/25/2023	11.07	4.46	4.46	6.61	6.61			
10/31/2023	5,820.81	2,343.86	2,343.86	3,476.95	3,476.95		642/excess fees	
		1	•	1	•			
		1	•	1	•			
		1	-	-	1			
		•	ı	1	1	,		
TOTAL	725,675.14	292,206.45	292,206.45	433,468.69	433,468.69	1		
Net Total	717 984 78		280 100 78		420 0ZF 00			
Collection	2000		0110011007		720,07.00			
Surplus / (Deficit)	7,690.36		3,096.67		4,593.69			

W:\DMS\Client Files\The Oaks at Shady Creek CDD 445\Financial Services\Accounting\Debt Service\FY 2023\THE OAKS FY 2023 DS SCHEDULE



ANNUAL REPORT OF EXCESS FEES Year Ended September 30, 2023 Hillsborough County Tax Collector

Distribution ID	David Start Date	Devied Ford Date	Acononi Codo	Finding Agency	Funna Fana
	Period Start Date		-	Funding Agency	Excess Fees
642			FNSD PCFGFA	FLORIDA GREEN FINANCE AUTHORITY	13,840.50
642			FNSD PCPACE	FLORIDA PECULIANCY AND ENERGY DISTRICT	3,648.53
642	10/1/2022		FNSD PCFRED	FLORIDA RESILIENCY AND ENERGY DISTRICT	4,970.02
642	10/1/2022		FNSD 00114	FOREST BROOKE CDD	15,236.08
642	10/1/2022		FNSD 00078	GRAND HAMPTON CDD	8,937.78
642	10/1/2022		FNSD PCYGRN	GREEN CORRIDOR PROPERTY ASSESSMENT	22,120.02
642	10/1/2022		FNSD 00027	HAMMOCK WOODS SDD	141.85
642	10/1/2022		FNSD 00100	HAMMOCKS CDD	4,519.06
642	10/1/2022		FNSD 00701	HAMPTON OAKS	84.59
642	10/1/2022		FNSD 00062	HARBOR BAY CDD	47,353.68
642	10/1/2022		FNSD 00073	HARBOUR ISLES CDD	9,583.30
642	10/1/2022		FNSD 00110	HAWK'S POINT CDD	7,955.71
642	10/1/2022		FNSD 00159	HAWKSTONE CDD	7,428.49
642	10/1/2022		FNSD 00055	HERITAGE HARBOR CDD	9,627.40
642	10/1/2022		FNSD 00057	HERITAGE ISLES CDD	16,140.83
642	10/1/2022		FNSD 00025	HICKORY HILL SDD	317.50
642	10/1/2022		FNSD 00126	HIDDEN CREEK CDD	12,827.08
642	10/1/2022		FNSD 00077	HIGHLANDS CDD	24,319.04
642	10/1/2022	9/30/2023		HILLS CO TRANSIT AUTHORITY	523,263.16
642	10/1/2022		FNSD 00018	HUNTER'S LAKE SDD	86.98
642	10/1/2022		FNSD 00019	INDIAN HILLS-HICKORY RIDGE SDD	71.60
642	10/1/2022		FNSD 00141	K-BAR II CDD	20,699.29
642	10/1/2022		FNSD 00105	K-BAR RANCH CDD	13,639.86
642	10/1/2022		FNSD 00081	KEYSTONE GROVE LAKES SDD	37.39
642	10/1/2022		FNSD 00131	LA COLLINA CDD	4,323.38
642	10/1/2022		FNSD 00009	LAGO VISTA SDD	390.24
642	10/1/2022		FNSD 00045	LAKE BRANT SDD	30.18
642	10/1/2022		FNSD 00020	LAKE HEATHER SDD	189.47
642	10/1/2022		FNSD 00026	LAKE MAGDALENE ESTATES W SDD	90.51
642	10/1/2022		FNSD 00082	LAKE MAGDALENE SDD	255.43
642	10/1/2022		FNSD 00051	LAKE ST CHARLES CDD	9,807.38
642	10/1/2022		FNSD 00072	LAKE STRAWBERRY SDD	119.06
642	10/1/2022	9/30/2023		LIBRARY-SERVICE	577,165.53
642	10/1/2022		FNSD 00069	LIVE OAK 2 CDD	7,140.55
642	10/1/2022		FNSD 00070	LIVE OAK 2 CDD LOGAN GATE VILLAGE SDD	6,512.96
642	10/1/2022		FNSD 00021		1,005.04
642	10/1/2022		FNSD 00155	LYNWOOD CDD	5,590.28
642	10/1/2022 10/1/2022	• •	FNSD 00118	MAGNOLIA PARK CDD	5,689.68
642 642	10/1/2022		FNSD 00165	MANGROVE POINT AND MANGROVE MANOR CDI	3,413.44
642	10/1/2022		FNSD 00091 FNSD 00103	MIRA LAGO WEST CDD MIRABELLA CDD	3,588.57
642	10/1/2022		FNSD 00103	NEW PORT TAMPA BAY CDD	2,718.09
. 642	10/1/2022		FNSD 00098	NORTH LAKES SDD	735.15 404.43
642	10/1/2022		FNSD 00007	NORTH PARK ISLE CDD	8,678.93
642	10/1/2022		FNSD 00030	NORTH POINTE SDD	289.99
642	10/1/2022		FNSD 00005	NORTHDALE SDD	
642	10/1/2022		FNSD 00003	OAKS AT SHADY CREEK CDD	3,193.15 5,820.81
642	10/1/2022		FNSD 00046	PALM BAY CDD	1,658.15
642	10/1/2022		FNSD 00043	PANTHER TRACE CDD	8,682.01
642	10/1/2022		FNSD 00076	PANTHER TRACE II CDD	13,999.38
642	10/1/2022		FNSD 00070	PANTHER TRAILS CDD	12,927.35
642	10/1/2022	9/30/2023		PARK BONDS - UNINCORPORATED	20,921.30
642	10/1/2022		FNSD 00125	PARK CREEK CDD	7,266.94
642	10/1/2022		FNSD 00065	PARK PLACE CDD	10,873.06
		· · · · · · · · · · · · · · · · · · ·			, 0.00

CHECK REQUEST FORM The Oaks at Shady Creek

Date: 11/16/2023

Invoice#: 11082023-1

Vendor#: V00015

Vendor Name: The Oaks at Shady Creek

Pay From: Truist Acct# 3422

Description: Series 2015 - FY 24 Tax Dist ID 644

Code to: 203.103200.1000

Amount: \$3,970.61

11/16/2023

Requested By: Teresa Farlow

THE OAKS AT SHADY CREEK CDD

DISTRICT CHECK REQUEST

Today's Date		11/8/2023	
Check Amoun	t	\$3,970.61	
Payable To		The Oaks at Shady Cre	ek CDD
Check Descrip	otion	<u>Series 2015 - FY 24 Ta</u>	x Dist. ID 644
Special Instru	ctions	Do not mail. Please giv	e to Eric
(Please attach a	all supporting docum	entation: invoices, recei	pts, etc.) Eric Authorization
DM			Ī
Fund	001		
G/L	20702		
Object Code			

Date

Chk

THE OAKS AT SHADY CREEK CDD

TAX REVENUE RECEIPTS AND TRANSFER SCHEDULE Fiscal Year 2024, Tax Year 2023

Amounts Fiscal Year 202. \$ 289,109.78 40.27% \$ 428,875.00 59.73% 717,984.78 100.00%	Amou 289,1 428,8 717,9
---	---------------------------------

0.402700

024 Percentages

1.000000

Date Received Received Received Received Received Revenue Reven	Raw Numbers 2015 Debt Service Revenue 3,970.61	Rounded 2015 Debt Service Revenue 3,970.61	Proof	Date Transferred / Distribution ID 644	Notes / CDD check
Kecelved Kevenue Service <	Pe ve	Service Revenue 3,970.61	- 	/ Distribution ID	*
6,647.25 2,676.64 2,676.64 3,970.61 - - - - <		3,970.61		644	
1 1 2 1 1 1 1					
	1 1 1 1 1		1 1 1 1		
			1 1 3		
	1 1 1 1		1 3		
	1 1		1		
	r				
	1		-		
		1	1		
	-	,	-		
	•	-	-		
	•	-	-		
	1	1	-		
	1	-	•		
	1	1	-		
	1	-	ı		
6,647.25 2,676.64 2,676.64 3,970.61		3,970.61	1		
Net Total 289,109.78 42	go.	428,875,00			
	(4)	(424.904.39)			

Hillsborough County Tax Collector - Distribution of Property Tax Summary by Agency for 10-01-2023 to 10-31-2023 dated 11-08-2023. - Run 11/07/2023 10:21AM

Distribution ID	Act System Num	Agency Code	Funding Agency	Tax	Fees	Penalty	Interest	Discount	Allocated	Commission	Distributed Amt
644	DD0125	FNSD 00125	PARK CREEK CDD	5,816.77	0.00	0.00	0.00	-259.58	5,557.19	111.14	5,446.05
644	DD0126	FNSD 00126	HIDDEN CREEK CDD	8,990.68	0.00	0.00	0.00	-389.92	8,600.76	172.02	8,428.74
644	DD0128	FNSD 00128	BULLFROG CREEK CDD	1,000.21	0.00	0.00	0.00	-52.52	947.69	18.95	928.74
644	DD0129	FNSD 00129	DG FARMS CDD	13,960.89	0.00	0.00	0.00	-663.83	13,297.06	265,94	13,031,12
644	DD0131	FNSD 00131	LA COLLINA CDD	7,482.02	0.00	0.00	0.00	-374.57	7,107.45	142.15	6,965.30
644	DD0132	FNSD 00132	BALLENTRAE HILLSBOROUGH CDD	1,744.79	0.00	0.00	0.00	-91,61	1,653.18	33.06	1,620.12
644	DD0134	FNSD 00134	RESERVE AT PRADERA CDD	4,592.74	0.00	0.00	0.00	-241.12	4,351.62	87.03	4,264.59
644	DD0135	FNSD 00135	CARLTON LAKES CDD	14,770.84	0.00	0.00	0.00	-702.53	14,068,31	281,37	13,786.94
644	DD0136	FNSD 00136	SUMMITAT FERN HILL CDD	636.38	0.00	0.00	0.00	-38.18	598.20	11.96	586.24
644	DD0137	FNSD 00137	OAKS AT SHADY CREEK CDD	7,133.84	0.00	0.00	0.00	-350,93	6,782.91	135.66	6,647.25
644	DD0138	FNSD 00138	RIVERBEND WEST CDD	1,679.10	0.00	0.00	0.00	-58.18	1,620.92	32.42	1,588,50
844	DD0139	FNSD 00139	WYNNMERE EAST CDD	1,390.24	0.00	0.00	0.00	-76.70	1,313.54	26.27	1,287.27
644	DD0140	FNSD 00140	SOUTH FORK III	33,904,98	0.00	0.00	0.00	-1,600.71	32,304.27	646.09	31,658.18
644	DD0141	FNSD 00141	K-BAR II CDD	20,892.79	0.00	0.00	0.00	-974.42	19,918.37	398.37	19,520.00
644	DD0142	FNSD 00142	WATERSET CENTRAL CDD	20,302.11	0.00	0.00	0.00	-947.28	19,354.83	387.10	18,967.73
644	DD0143	FNSD 00143	TOUCHSTONE CDD	12,168.14	0.00	0.00	0.00	-517.57	11,648.57	232.97	11,415.60
644	DD0144	FNSD 00144	VENTANA CDD	6,642.58	0.00	0.00	0.00	-308.27	6,334.31	126.69	6,207.62
644	DD0145	FNSD 00145	TIMBER CREEK CDD	1,804.75	0.00	0,00	0.00	-94.75	1,710.00	34.20	1,675.80
644	DD0147	FNSD 00147	BOYETTE PARK CDD	6,985.25	0.00	0.00	0,00	-354.70	6,630.55	132.61	6,497.94
644	DD0148	FNSD 00148	SOUTHSHORE BAY CDD	10.85	0.00	0.00	0.00	-0.65	10.20	0.20	10.00
644	DD0150	FNSD 00150	SPENCER CREEK	1,011.01	0.00	0.00	0.00	-53.08	957,93	19.16	938,77
644	DD0151	FNSD 00151	SHELL POINT CDD	5,301.47	0.00	0.00	0.00	-288.17	5,013,30	100,27	4,913.03

8

CHECK REQUEST FORM The Oaks at Shady Creek

Date: 11/17/2023

Invoice#: 11172023-1

Vendor#: V00015

Vendor Name: The Oaks at Shady Creek

Pay From: Truist Acct# 3422

Description: Series 2015 - FY 24 Tax Dist ID 646

Code to: 203.103200.1000

Amount: \$21,167.99

11/17/2023

Requested By: Teresa Farlow

THE OAKS AT SHADY CREEK CDD

DISTRICT CHECK REQUEST

11/17/2023	
<u>\$21,167.99</u>	
The Oaks at Shady Creek CDD	
Series 2015 - FY 24 Tax Dist. I	D 6+6
Do not mail. Please give to Eric	2
documentation: invoices, receipts, etc.) Eric	
Authori	zation
	\$21,167.99 The Oaks at Shady Creek CDD Series 2015 - FY 24 Tax Dist. I Do not mail. Please give to Eric documentation: invoices, receipts, etc.)

Date

Object Code

Chk

THE OAKS AT SHADY CREEK CDD

TAX REVENUE RECEIPTS AND TRANSFER SCHEDULE Fiscal Year 2024, Tax Year 2023

	Dollar		
	Amounts	riscai Year 2024 Percentages	ercentages
Net O&M	\$ 289,109.78	40.27%	0.402700
Net DS 15	\$ 428,875.00	59.73%	0.597300
Net Total	717,984.78	100.00%	1.000000

		40.27%	40.27%	59.73%	59.73%			
Date	Amount	Raw Numbers Operations	Rounded Operations	Raw Numbers 2015 Debt	Rounded 2015 Debt	Proof	Date Transferred	Notes /
Keceived	Kecelvea	Kevenue	Kevenue	Service Revenue	Service		/ Distribution ID	#
11/8/2023	6,647.25	2,676.64	2,676.64	3,970.61	3,970.61	1	644	
11/17/2023	35,437.59	14,269.60	14,269.60	21,167.99	21,167.99	1	9+9	
		-	-	-	ı	,		
		-	1	1		1		
		-	1	ı	1			
		ı	-	-	-	1		
		-	1	-	-	1		
		,	-	-	-	1		
		1	-	_	1	,		
		-	1	-		ı		
		•	_	1	-	ı		
		1	1	1	-	1		
		•	-	1	-	1		
		•	1	1	1	-		
		•	1	1	-	-		
		1	ı	1	-	1		
		•	1	1	-	1		
		1	1	ŧ		-		
TOTAL	42,084.84	16,946.24	16,946.24	25,138.60	25,138.60	1		
Net Total on Roll	717,984.78		289,109,78		428.875.00			
Collection								
(Deficit)	(675,899.94)		(272,163,54)		(403.736.40)			

Hillsborough County Tax Collector - Distribution by Agency - CURRENT YEAR - for 11-01-2023 to 11-10-2023 dated 11-17-2023 - Run 11/16/2023 10:40AM

Distribution Category	Distribution ID	Act System Num	Funding Agency	Tax	Fees	Penalty	Interest	Discount	Allocated	Commission	Distributed Amt
Real Estate Current, Real Estate Installment	646	DD0126	HIDDEN CREEK CDD	61,571.73	0.00	0.00	0.00	-2,480.05	59,111.68	1,182,23	57,929.45
Real Estate Current	646	DD0128	BULLFROG CREEK COD	15,481.08	0.00	0.00	0.00	-619.24	14,861.84	297.24	14,564.60
Real Estate Current	646	DD0129	DG FARMS CDD	36,196.82	0.00	0.00	0.00	-1,426.02	34,770.80	695.42	34,075.38
Real Estate Current	646	DD0131	LA COLLINA CDD	39,892.65	0.00	0.00	0.00	-1,595.67	38,296.98	765,94	37,531.04
Real Estate Installment	646	DD0131	LA COLLINA CDD	347.55	0 00	0.00	0.00	-15.64	331 91	6.64	325 27
Real Estate Current, Real Estate installment	646	DD0131	LA COLLINA CDD	40,240.20	0,00	0.00	0.00	-1,611.31	38,628.89	772.58	37,856.31
Real Estate Current	646	DD0132	BALLENTRAE HILLSBOROUGH CDD	14,930.88	0.00	0.00	0.00	-597.24	14,333.62	286.68	14,046.94
Real Estate Current	646	DD0133	WYNNMERE WEST CDD	7,845.21	0.00	0.00	0.00	-313.81	7,531.40	150.63	7,380.77
Real Estate Current	646	DD0134	RESERVE AT PRADERA COD	26,464.93	0.00	0.00	0.00	-1,058.62	25,406.31	508.13	24,898.18
Real Estate Current	646	DD0135	CARLTON LAKES CDD	26,586.00	0.00	0.00	0.00	-1,063.43	25,522.57	510.45	25,012.12
Real Estate Current	646	DD0136	SUMMITAT FERN HILL CDD	29,800.34	0.00	0.00	0.00	-1,191.98	28,608.36	572.17	28,036.19
Real Estate Current	646	DD0137	OAKS AT SHADY CREEK CDD	37,667.52	0.00	0.00	0.00	-1,506.72	36,160.80	723.21	35,437.59
Real Estate Current	646	DD0138	RIVERBEND WEST CDD	9,380.48	0.00	0.00	0.00	-375.22	9,005.26	180.10	8,825.16
Real Estate Current	646	DD0139	WYNNMERE EAST CDD	13,522.67	0.00	0.00	0.00	-540.89	12,981.78	259,64	12,722.14
Real Estate Current	646	DD0140	SOUTH FORK III	95,176.44	0.00	0.00	0.00	-3,807.02	91,369.42	1,827.39	89,542.03
Real Estate Current	646	DD0141	K-BAR II CDD	161,257.82	0.00	0.00	0.00	-6,450.23	154,807.59	3,096.14	151,711.45
Real Estate Current	646	DD0142	WATERSET CENTRAL CDD	80,056.82	0.00	0.00	0.00	-3,202.26	76,854.56	1,537.09	75,317.47
Real Estate Current	646	DD0143	TOUCHSTONE CDD	89,668.52	0,00	0.00	0.00	-3,586.69	86,081.83	1,721.64	84,360.19
Real Estate Current	646	DD0144	VENTANA CDD	34,635.44	0.00	0.00	0.00	-1,385.40	33,250.04	665.00	32,585.04
Real Estate Current	646	DD0145	TIMBER CREEK CDD	17,069.82	0.00	0.00	0.00	-682.77	16,387.05	327.73	16,059.32
Real Estate Current	846	DD0146	SHERWOOD MANOR CDD	7,408.98	0.00	0.00	0.00	-296,37	7,112.61	142.25	6,970.36
Real Estate Current	646	DD0147	BOYETTE PARK COD	35,712.20	0.00	0.00	0.00	-1,428.58	34,283.62	685.67	33,597.95

CHECK REQUEST FORM

District Name:	The Oaks at Shady Creek
Date:	11/7/23
Investo a Novembrana	OL 440700
Invoice Number:	CL 110723
Please issue a check to:	
Vendor Name:	Carlton Lakes CDD
Vendor No.:	
Check amount:	\$50.00
Please code to:	
Check Description/Reason:	Clubhouse Rental Fee - October Board Meeting
Check Description/Reason: Mailing instructions:	Clubhouse Rental Fee - October Board Meeting Do not mail
Mailing instructions:	
Mailing instructions:	
Mailing instructions:	
Mailing instructions: Due Date for Check:	Do not mail

ILLUMINATIONS HOLIDAY LIGHTING

Invoice 193923

8606 Herons Cove Pl Tampa, FL 33647 Tim Gay

(813) 334-4827

TO:

Oaks at Shady Creek CDD 32711 Windelstraw Dr Wesley Chapel, FL 33545

Attn: Gene Roberts (877) 907-0256

JOB DESCRIPTION

Christmas Lighting for Oaks at Shady Creek

	ITEMIZED ESTIMATE: TIME AND MATERIALS	AMOUNT
Center Median	Front Entrance Install clear, twinkling warm white, mini lights across front entrance sign tree structure Note: will install lights on as many of the limbs as possible.	\$3,000.00
	Entrance / Exit	
	Install warm white, red and green 3D Radiant starburst Note: starburst have multiple functions available; will drop them from tree limb structures.	\$3,000.00
	Note: other color combinations are available	
	Requires 50% Deposit TOTAL DEPOSIT	\$6,000.00 \$3,000.00
	AMOUNT DUE	\$3,000.00

- * Price includes rental of materials, lift, labor, installation and service.
- * Loss of material due to theft or vandalism is reimbursable at cost
- * Remaining balance of project due upon receipt of invoice after installation.
- * MAKE CHECK PAYABLE TO: ILLUMINATIONS HOLIDAY LIGHTING

Tim Gay	9/24/2023
PREPARED BY	DATE

3C

The Oaks at Shady Creek Community Development District

Financial Statements (Unaudited)

Period Ending November 30, 2023

Prepared by:



2005 Pan Am Circle ~ Suite 300 ~ Tampa, Florida 33607 Phone (813) 873-7300 ~ Fax (813) 873-7070

Balance Sheet

As of November 30, 2023 (In Whole Numbers)

ACCOUNT DESCRIPTION	GENI	ERAL FUND	DE	ERIES 2015 BT SERVICE FUND	ERIES 2015 CAPITAL PROJECTS FUND	GENERAL (ED ASSETS FUND	GENERAL LONG-TERM DEBT FUND	TOTAL
<u>ASSETS</u>								
Cash - Operating Account	\$	255,665	\$	-	\$ -	\$ -	\$ -	\$ 255,665
Cash in Transit		-		25,139	-	-	-	25,139
Accounts Receivable - Other		128		-	-	-	-	128
Due From Other Funds		-		11,852	-	-	-	11,852
Investments:								
Acquisition & Construction Account		-		-	526	-	-	526
Interest Account		-		111	-	-	-	111
Reserve Fund		-		116,715	-	-	-	116,715
Revenue Fund		-		101,232	-	-	-	101,232
Sinking fund		-		88	-	-	-	88
Deposits		6,612		-	-	-	-	6,612
Fixed Assets								
Construction Work In Process		-		-	-	5,823,191	-	5,823,191
Amount Avail In Debt Services		-		-	-	-	415,384	415,384
Amount To Be Provided		-		-	-	-	5,309,769	5,309,769
TOTAL ASSETS	\$	262,405	\$	255,137	\$ 526	\$ 5,823,191	\$ 5,725,153	\$ 12,066,412
LIABILITIES								
Accounts Payable	\$	7,815	\$	-	\$ -	\$ -	\$ -	\$ 7,815
Bonds Payable		-		-	-	-	5,725,153	5,725,153
Due To Other Funds		11,852		-	-	-	-	11,852
TOTAL LIABILITIES		19,667		-	-	-	5,725,153	5,744,820

Balance Sheet

As of November 30, 2023 (In Whole Numbers)

			SEKIES 2015			
		SERIES 2015	CAPITAL	GENERAL	GENERAL	
		DEBT SERVICE	PROJECTS	FIXED ASSETS	LONG-TERM	
ACCOUNT DESCRIPTION	GENERAL FUND	FUND	FUND	FUND	DEBT FUND	TOTAL
FUND BALANCES						
Restricted for:						
Debt Service	-	255,137	-	-	-	255,137
Capital Projects	-	-	526	-	-	526
Unassigned:	242,738	-	-	5,823,191	-	6,065,929
TOTAL FUND BALANCES	242,738	255,137	526	5,823,191	-	6,321,592
TOTAL LIABILITIES & FUND BALANCES	\$ 262,405	\$ 255,137	\$ 526	\$ 5,823,191	\$ 5,725,153	\$ 12,066,412

Statement of Revenues, Expenditures and Changes in Fund Balances

For the Period Ending November 30, 2023 General Fund (001) (In Whole Numbers)

R&M-Other Landscape 7,000 345 6,655 R&M-Plant Replacement 7,000 - 7,000 R&M-Monument, Entrance & Wall 4,000 - 4,000	YTD ACTUAL AS A % OF ADOPTED BUD	VARIANCE (\$) FAV(UNFAV)		YEAR TO DATE ACTUAL		NNUAL DOPTED SUDGET	Α	ACCOUNT DESCRIPTION
EXPENDITURES 289,110 22,496 (266,614)								EVENUES
EXPENDITURES Administration Supervisor Fees 12,000 2,000 10,000 Prof Serv-Arbitrage Rebate 700 - 700 5,000 Disclosure Report 4,200 700 3,500 District Counsel 4,000 244 3,756 District Engineer 5,000 - 5,000 District Changer 35,000 - 5,000 District Changer 35,000 - 5,000 District Manager 35,100 5,625 29,475 Auditing Services 4,500 - 4,500 Website Compliance 1,800 1,100 700 Postage, Phone, Faxes, Copies 600 11 589 Public Officials Insurance 3,075 2,479 596 Legal Advertising 2,000 444 1,556 Bank Fees 250 - 250 Website Administration 1,500 274 1,226 Miscellaneous Expenses 100 - 100 Dues, Licenses, Subscriptions 200 175 25 Total Administration 80,025 13,052 66,973 Electric Utility Services 77,000 6,654 70,346 Total Electric Utility Services 77,000 304 2,696 Total Water-Sewer Comb Services 3,000 304 2,696 Other Physical Environment Waterway Management 5,280 1,005 4,275 Insurance -Property & Casualty 7,355 7,975 (620) 7,864 Cher Landscape 7,000 345 6,655 R&M-Plant Replacement 7,000 - 7,000 R&M-Cher Landscape 7,000 345 6,655 R&M-Plant Replacement 7,000 - 7,000 R&M-Monument, Entrance & Wall 4,000 - 4,000 Control R&M-Monument,	7.78%	(266,614)	\$	22,496	\$	289,110	\$	Special Assmnts- Tax Collector
Administration Supervisor Fees 12,000 2,000 10,000 ProfServ-Arbitrage Rebate 700 - 700 FortServ-Arbitrage Rebate 700 - 5,000 FortServ-Trustee Fees 5,000 - 5,000 5,000 FortServ-Trustee Fees 5,000 - 5,000 FortServ-Trustee Fees 4,000 244 3,756 FortServ-Trustee Fees 4,000 244 3,756 FortServ-Trustee Fees 4,000 5,600 FortServ-Trustee Fees 5,000 - 5,000 FortServ-Trustee Fees 5,000 - 5,000 FortServ-Trustee Fees 4,500 - 5,000 FortServ-Trustee Fees 4,500 - 5,625 29,475 FortServ-Trustee Fees 4,500 - 4,500 FortServ-Trustee Fees 4,500 - 4,500 FortServ-Trustee Fees 6,600 11 5,89 FortServ-Trustee Fees 6,600 11 5,89 FortServ-Trustee Fees 6,600 11 5,69 FortServ-Trustee Fees 2,50 - 2,479 5,96 FortServ-Trustee Fees 2,50 - 2,50 FortServ-Trustee Fees 2,50 - 2,50 FortServ-Trustee Fees 2,50 - 2,50 FortServ-Trustee Fees 1,500 2,74 1,226 FortServ-Trustee Fees 1,500 1,500 2,74 1,226 FortServ-Trustee Fees 1,500 1,	7.78%	(266,614)		22,496		289,110		OTAL REVENUES
Supervisor Fees 12,000 2,000 10,000								XPENDITURES
ProfServ-Arbitrage Rebate 700 - 700 ProfServ-Trustee Fees 5,000 - 5,000 Disclosure Report 4,200 700 3,500 District Counsel 4,000 244 3,756 District Engineer 5,000 - 5,000 District Manager 35,100 5,625 29,475 Auditing Services 4,500 - 4,500 Website Compliance 1,800 1,100 700 Postage, Phone, Faxes, Copies 600 11 589 Public Officials Insurance 3,075 2,479 596 Legal Advertising 2,000 444 1,556 Bank Fees 250 - 250 Website Administration 1,500 274 1,226 Miscellaneous Expenses 100 - 100 Dues, Licenses, Subscriptions 200 175 25 Total Administration 80,025 13,052 66,973 Electric Utility Services 77,000								Administration
ProfServ-Trustee Fees 5,000 - 5,000 Disclosure Report 4,200 700 3,500 District Counsel 4,000 244 3,756 District Engineer 5,000 - 5,000 District Manager 35,100 5,625 29,475 Auditing Services 4,500 - 4,500 Website Compliance 1,800 1,100 700 Postage, Phone, Faxes, Copies 600 11 589 Public Officials Insurance 3,075 2,479 596 Legal Advertising 2,000 444 1,556 Bank Fees 250 - 250 Website Administration 1,500 274 1,226 Miscellaneous Expenses 100 - 100 Dues, Licenses, Subscriptions 200 175 25 Total Administration 80,025 13,052 66,973 Electric Utility Services 77,000 6,654 70,346 Total Electric Utility Services 3,00	16.67%	10,000		2,000		12,000		Supervisor Fees
Disclosure Report 4,200 700 3,500 District Counsel 4,000 244 3,756 District Engineer 5,000 - 5,000 District Manager 35,100 5,625 29,475 Auditing Services 4,500 - 4,500 Website Compliance 1,800 1,100 700 Postage, Phone, Faxes, Copies 600 11 589 Public Officials Insurance 3,075 2,479 596 Legal Advertising 2,000 444 1,556 Bank Fees 250 - 250 Website Administration 1,500 274 1,226 Miscellaneous Expenses 100 - 100 Dues, Licenses, Subscriptions 200 175 25 Total Administration 80,025 13,052 66,973 Electric Utility Services 77,000 6,654 70,346 Total Electric Utility Services 77,000 6,654 70,346 Total Water-Sewer Comb Services	0.00%	700		-		700		ProfServ-Arbitrage Rebate
District Counsel	0.00%	5,000		-		5,000		ProfServ-Trustee Fees
District Engineer 5,000 - 5,000 District Manager 35,100 5,625 29,475 Auditing Services 4,500 - 4,500 Website Compliance 1,800 1,100 700 Postage, Phone, Faxes, Copies 600 11 589 Public Officials Insurance 3,075 2,479 596 Legal Advertising 2,000 444 1,556 Bank Fees 250 - 250 Website Administration 1,500 274 1,226 Miscellaneous Expenses 100 - 100 Dues, Licenses, Subscriptions 200 175 25 Total Administration 80,025 13,052 66,973 Electric Utility Services 77,000 6,654 70,346 Total Electric Utility Services 77,000 6,654 70,346 Water-Sewer Comb Services 3,000 304 2,696 Total Water-Sewer Comb Services 3,000 304 2,696 Other Physical	16.67%	3,500		700		4,200		Disclosure Report
District Manager 35,100 5,625 29,475 Auditing Services 4,500 - 4,500 Website Compliance 1,800 1,100 700 Postage, Phone, Faxes, Copies 600 11 589 Public Officials Insurance 3,075 2,479 596 Legal Advertising 2,000 444 1,556 Bank Fees 250 - 250 Website Administration 1,500 274 1,226 Miscellaneous Expenses 100 - 100 Dues, Licenses, Subscriptions 200 175 25 Total Administration 80,025 13,052 66,973 Electric Utility Services 77,000 6,654 70,346 Total Electric Utility Services 77,000 6,654 70,346 Water-Sewer Comb Services 3,000 304 2,696 Total Water-Sewer Comb Services 3,000 304 2,696 Other Physical Environment 5,280 1,005 4,275 I	6.10%	3,756		244		4,000		District Counsel
Auditing Services 4,500 - 4,500 Website Compliance 1,800 1,100 700 Postage, Phone, Faxes, Copies 600 11 589 Public Officials Insurance 3,075 2,479 596 Legal Advertising 2,000 444 1,556 Bank Fees 250 - 250 Website Administration 1,500 274 1,226 Miscellaneous Expenses 100 - 100 Dues, Licenses, Subscriptions 200 175 25 Total Administration 80,025 13,052 66,973 Electric Utility Services 77,000 6,654 70,346 Total Electric Utility Services 77,000 6,654 70,346 Water-Sewer Comb Services 3,000 304 2,696 Total Water-Sewer Comb Services 3,000 304 2,696 Other Physical Environment 5,280 1,005 4,275 Insurance -Property & Casualty 7,355 7,975 (620) R&M-Other Landscape 7,000 - 7,000 R&M-Monument, Entrance & Wall	0.00%	5,000		-		5,000		District Engineer
Website Compliance 1,800 1,100 700 Postage, Phone, Faxes, Copies 600 11 589 Public Officials Insurance 3,075 2,479 596 Legal Advertising 2,000 444 1,556 Bank Fees 250 - 250 Website Administration 1,500 274 1,226 Miscellaneous Expenses 100 - 100 Dues, Licenses, Subscriptions 200 175 25 Total Administration 80,025 13,052 66,973 Electric Utility Services 77,000 6,654 70,346 Total Electric Utility Services 77,000 6,654 70,346 Water-Sewer Comb Services 3,000 304 2,696 Total Water-Sewer Comb Services 3,000 304 2,696 Other Physical Environment 5,280 1,005 4,275 Insurance -Property & Casualty 7,355 7,975 (620) R&M-Other Landscape 7,000 345 6,655 <t< td=""><td>16.03%</td><td>29,475</td><td></td><td>5,625</td><td></td><td>35,100</td><td></td><td>District Manager</td></t<>	16.03%	29,475		5,625		35,100		District Manager
Postage, Phone, Faxes, Copies 600 11 589 Public Officials Insurance 3,075 2,479 596 Legal Advertising 2,000 444 1,556 Bank Fees 250 - 250 Website Administration 1,500 274 1,226 Miscellaneous Expenses 100 - 100 Dues, Licenses, Subscriptions 200 175 25 Total Administration 80,025 13,052 66,973 Electric Utility Services 77,000 6,654 70,346 Total Electric Utility Services 77,000 6,654 70,346 Water-Sewer Comb Services 3,000 304 2,696 Total Water-Sewer Comb Services 3,000 304 2,696 Other Physical Environment 5,280 1,005 4,275 Insurance -Property & Casualty 7,355 7,975 (620) R&M-Other Landscape 7,000 345 6,655 R&M-Plant Replacement 7,000 - 7,000 <	0.00%	4,500		-		4,500		Auditing Services
Public Officials Insurance 3,075 2,479 596 Legal Advertising 2,000 444 1,556 Bank Fees 250 - 250 Website Administration 1,500 274 1,226 Miscellaneous Expenses 100 - 100 Dues, Licenses, Subscriptions 200 175 25 Total Administration 80,025 13,052 66,973 Electric Utility Services 77,000 6,654 70,346 Total Electric Utility Services 77,000 6,654 70,346 Water-Sewer Comb Services 3,000 304 2,696 Total Water-Sewer Comb Services 3,000 304 2,696 Other Physical Environment Vaterway Management 5,280 1,005 4,275 Insurance -Property & Casualty 7,355 7,975 (620) 7 R&M-Other Landscape 7,000 345 6,655 R&M-Plant Replacement 7,000 - 7,000 R&M-Monument, Entrance & Wall 4,000 <td>61.11%</td> <td>700</td> <td></td> <td>1,100</td> <td></td> <td>1,800</td> <td></td> <td>Website Compliance</td>	61.11%	700		1,100		1,800		Website Compliance
Legal Advertising 2,000 444 1,556	1.83%	589		11		600		Postage, Phone, Faxes, Copies
Bank Fees 250 - 250 Website Administration 1,500 274 1,226 Miscellaneous Expenses 100 - 100 Dues, Licenses, Subscriptions 200 175 25 Total Administration 80,025 13,052 66,973 Electric Utility Services 77,000 6,654 70,346 Total Electric Utility Services 77,000 6,654 70,346 Water-Sewer Comb Services 3,000 304 2,696 Total Water-Sewer Comb Services 3,000 304 2,696 Total Water-Sewer Comb Services 3,000 304 2,696 Other Physical Environment Waterway Management 5,280 1,005 4,275 Insurance - Property & Casualty 7,355 7,975 (620) 7 R&M-Other Landscape 7,000 345 6,655 R&M-Plant Replacement 7,000 - 7,000 R&M-Monument, Entrance & Wall 4,000 - 4,000	80.62%	596		2,479		3,075		Public Officials Insurance
Website Administration 1,500 274 1,226 Miscellaneous Expenses 100 - 100 Dues, Licenses, Subscriptions 200 175 25 Total Administration 80,025 13,052 66,973 Electric Utility Services 77,000 6,654 70,346 Total Electric Utility Services 77,000 6,654 70,346 Water-Sewer Comb Services 3,000 304 2,696 Total Water-Sewer Comb Services 3,000 304 2,696 Other Physical Environment Waterway Management 5,280 1,005 4,275 Insurance -Property & Casualty 7,355 7,975 (620) 1 R&M-Other Landscape 7,000 345 6,655 R&M-Plant Replacement 7,000 - 7,000 R&M-Monument, Entrance & Wall 4,000 - 4,000	22.20%	1,556		444		2,000		Legal Advertising
Miscellaneous Expenses 100 - 100 Dues, Licenses, Subscriptions 200 175 25 Total Administration 80,025 13,052 66,973 Electric Utility Services 77,000 6,654 70,346 Total Electric Utility Services 77,000 6,654 70,346 Water-Sewer Comb Services 3,000 304 2,696 Total Water-Sewer Comb Services 3,000 304 2,696 Other Physical Environment Waterway Management 5,280 1,005 4,275 Insurance -Property & Casualty 7,355 7,975 (620) 7 R&M-Other Landscape 7,000 345 6,655 R&M-Plant Replacement 7,000 - 7,000 R&M-Monument, Entrance & Wall 4,000 - 4,000	0.00%	250		-		250		Bank Fees
Dues, Licenses, Subscriptions 200 175 25 Total Administration 80,025 13,052 66,973 Electric Utility Services 77,000 6,654 70,346 Total Electric Utility Services 77,000 6,654 70,346 Water-Sewer Comb Services 3,000 304 2,696 Total Water-Sewer Comb Services 3,000 304 2,696 Other Physical Environment Waterway Management 5,280 1,005 4,275 Insurance -Property & Casualty 7,355 7,975 (620) 1 R&M-Other Landscape 7,000 345 6,655 R&M-Plant Replacement 7,000 - 7,000 R&M-Monument, Entrance & Wall 4,000 - 4,000	18.27%	1,226		274		1,500		Website Administration
Total Administration 80,025 13,052 66,973 Electric Utility Services 77,000 6,654 70,346 Total Electric Utility Services 77,000 6,654 70,346 Water-Sewer Comb Services 3,000 304 2,696 Total Water-Sewer Comb Services 3,000 304 2,696 Other Physical Environment Waterway Management 5,280 1,005 4,275 Insurance -Property & Casualty 7,355 7,975 (620) 7 R&M-Other Landscape 7,000 345 6,655 R&M-Plant Replacement 7,000 - 7,000 R&M-Monument, Entrance & Wall 4,000 - 4,000	0.00%	100		-		100		Miscellaneous Expenses
Electric Utility Services Utility - Electric 77,000 6,654 70,346 Total Electric Utility Services 77,000 6,654 70,346 Water-Sewer Comb Services 3,000 304 2,696 Total Water-Sewer Comb Services 3,000 304 2,696 Other Physical Environment Waterway Management 5,280 1,005 4,275 Insurance -Property & Casualty 7,355 7,975 (620) 1 R&M-Other Landscape 7,000 345 6,655 R&M-Plant Replacement 7,000 - 7,000 R&M-Monument, Entrance & Wall 4,000 - 4,000	87.50%	25		175		200		Dues, Licenses, Subscriptions
Utility - Electric 77,000 6,654 70,346 Total Electric Utility Services 77,000 6,654 70,346 Water-Sewer Comb Services 3,000 304 2,696 Total Water-Sewer Comb Services 3,000 304 2,696 Other Physical Environment 5,280 1,005 4,275 Insurance -Property & Casualty 7,355 7,975 (620) 7 R&M-Other Landscape 7,000 345 6,655 R&M-Plant Replacement 7,000 - 7,000 R&M-Monument, Entrance & Wall 4,000 - 4,000	16.31%	66,973		13,052		80,025		Total Administration
Mater-Sewer Comb Services 77,000 6,654 70,346 Water-Sewer Comb Services 3,000 304 2,696 Total Water-Sewer Comb Services 3,000 304 2,696 Other Physical Environment 4,275 1,005 4,275 Insurance -Property & Casualty 7,355 7,975 (620) R&M-Other Landscape 7,000 345 6,655 R&M-Plant Replacement 7,000 - 7,000 R&M-Monument, Entrance & Wall 4,000 - 4,000								Electric Utility Services
Water-Sewer Comb Services Utility - Water 3,000 304 2,696 Total Water-Sewer Comb Services 3,000 304 2,696 Other Physical Environment Vaterway Management 5,280 1,005 4,275 Insurance -Property & Casualty 7,355 7,975 (620) 1 R&M-Other Landscape 7,000 345 6,655 R&M-Plant Replacement 7,000 - 7,000 R&M-Monument, Entrance & Wall 4,000 - 4,000	8.64%	70,346		6,654		77,000		Utility - Electric
Utility - Water 3,000 304 2,696 Total Water-Sewer Comb Services 3,000 304 2,696 Other Physical Environment Waterway Management 5,280 1,005 4,275 Insurance -Property & Casualty 7,355 7,975 (620) 1 R&M-Other Landscape 7,000 345 6,655 R&M-Plant Replacement 7,000 - 7,000 R&M-Monument, Entrance & Wall 4,000 - 4,000	8.64%	70,346		6,654		77,000		Total Electric Utility Services
Utility - Water 3,000 304 2,696 Total Water-Sewer Comb Services 3,000 304 2,696 Other Physical Environment Vaterway Management 5,280 1,005 4,275 Insurance -Property & Casualty 7,355 7,975 (620) 1 R&M-Other Landscape 7,000 345 6,655 R&M-Plant Replacement 7,000 - 7,000 R&M-Monument, Entrance & Wall 4,000 - 4,000								Water-Sewer Comb Services
Other Physical Environment 3,000 304 2,696 Waterway Management 5,280 1,005 4,275 Insurance -Property & Casualty 7,355 7,975 (620) R&M-Other Landscape 7,000 345 6,655 R&M-Plant Replacement 7,000 - 7,000 R&M-Monument, Entrance & Wall 4,000 - 4,000	10.13%	2 696		304		3 000		
Waterway Management 5,280 1,005 4,275 Insurance -Property & Casualty 7,355 7,975 (620) R&M-Other Landscape 7,000 345 6,655 R&M-Plant Replacement 7,000 - 7,000 R&M-Monument, Entrance & Wall 4,000 - 4,000	10.13%							
Waterway Management 5,280 1,005 4,275 Insurance -Property & Casualty 7,355 7,975 (620) R&M-Other Landscape 7,000 345 6,655 R&M-Plant Replacement 7,000 - 7,000 R&M-Monument, Entrance & Wall 4,000 - 4,000								Other Physical Frances
Insurance -Property & Casualty 7,355 7,975 (620) R&M-Other Landscape 7,000 345 6,655 R&M-Plant Replacement 7,000 - 7,000 R&M-Monument, Entrance & Wall 4,000 - 4,000	40.000/	4.075		4.005		E 000		·
R&M-Other Landscape 7,000 345 6,655 R&M-Plant Replacement 7,000 - 7,000 R&M-Monument, Entrance & Wall 4,000 - 4,000	19.03%							
R&M-Plant Replacement 7,000 - 7,000 R&M-Monument, Entrance & Wall 4,000 - 4,000	108.43%			•				
R&M-Monument, Entrance & Wall 4,000 - 4,000	4.93%			345				·
•	0.00%	•		-		•		
Lancolare Mainenance 61 for 17 157 /9 9/12	0.00%	•		40.457		•		•
Irrigation Maintenance 4,000 188 3,812	19.93% 4.70%	48,843		•		61,000		

Statement of Revenues, Expenditures and Changes in Fund Balances

For the Period Ending November 30, 2023 General Fund (001) (In Whole Numbers)

ACCOUNT DESCRIPTION	ANNUAL ADOPTED BUDGET	YEAR TO DATE ACTUAL	VARIANCE (\$) FAV(UNFAV)	YTD ACTUAL AS A % OF ADOPTED BUD
Misc-Holiday Lighting	6,000	-	6,000	0.00%
Capital Reserve	27,450	50	27,400	0.18%
Total Other Physical Environment	129,085	21,720	107,365	16.83%
TOTAL EXPENDITURES	289,110	41,730	247,380	14.43%
Excess (deficiency) of revenues				
Over (under) expenditures		(19,234)	(19,234)	0.00%
FUND BALANCE, BEGINNING (OCT 1, 2023)		261,972		
FUND BALANCE, ENDING		\$ 242,738		

Statement of Revenues, Expenditures and Changes in Fund Balances

For the Period Ending November 30, 2023 Series 2015 Debt Service Fund (203) (In Whole Numbers)

ACCOUNT DESCRIPTION	ANNUAL ADOPTED BUDGET	YEAR TO DATE ACTUAL		VARIANCE (\$) FAV(UNFAV)		YTD ACTUAL AS A % OF ADOPTED BUD
REVENUES						
Interest - Investments	\$ -	\$	4,297	\$	4,297	0.00%
Special Assmnts- Tax Collector	418,744		33,371		(385,373)	7.97%
TOTAL REVENUES	418,744		37,668		(381,076)	9.00%
EXPENDITURES Debt Service						
Principal Debt Retirement	145,000		145,000		-	100.00%
Interest Expense	273,744		136,872		136,872	50.00%
Total Debt Service	418,744		281,872		136,872	67.31%
TOTAL EXPENDITURES	418,744		281,872		136,872	67.31%
Excess (deficiency) of revenues						
Over (under) expenditures	-		(244,204)	-	(244,204)	0.00%
FUND BALANCE, BEGINNING (OCT 1, 2023)			499,341			
FUND BALANCE, ENDING		\$	255,137			

Statement of Revenues, Expenditures and Changes in Fund Balances

For the Period Ending November 30, 2023 Series 2015 Capital Projects Fund (303) (In Whole Numbers)

ACCOUNT DESCRIPTION	 ANNUAL ADOPTED BUDGET	YI	EAR TO DATE ACTUAL	VARIANCE (\$) FAV(UNFAV)	YTD ACTUAL AS A % OF ADOPTED BUD
<u>REVENUES</u>					
Interest - Investments	\$ -	\$	4	\$ 4	0.00%
TOTAL REVENUES	-		4	4	0.00%
EXPENDITURES					
TOTAL EXPENDITURES	-		-	-	0.00%
Excess (deficiency) of revenues					
Over (under) expenditures	 -		4	4	0.00%
FUND BALANCE, BEGINNING (OCT 1, 2023)			522		
FUND BALANCE, ENDING		\$	526		

Statement of Revenues, Expenditures and Changes in Fund Balances

For the Period Ending November 30, 2023 General Fixed Assets Fund (900) (In Whole Numbers)

ACCOUNT DESCRIPTION	ANNUAL ADOPTED BUDGET	YEAR TO DATE	VARIANCE (\$) FAV(UNFAV)	YTD ACTUAL AS A % OF ADOPTED BUD
REVENUES				
TOTAL REVENUES	-			0.00%
<u>EXPENDITURES</u>				
TOTAL EXPENDITURES	-			0.00%
Excess (deficiency) of revenues Over (under) expenditures			<u>- </u>	0.00%
FUND BALANCE, BEGINNING (OCT 1, 2023)		5,823,19	91	
FUND BALANCE, ENDING		\$ 5,823,19	91	

THE OAKS AT SHADY CREEK CDD

Bank Reconciliation

Bank Account No. 3422 TRUIST - GF Operating

 Statement No.
 11-23

 Statement Date
 11/30/2023

G/L Balance (LCY) 255,664.55 Statement Balance 284,090.65 G/L Balance 255,664.55 **Outstanding Deposits** 0.00 Positive Adjustments 0.00 284,090.65 Subtotal 28,426.10 Subtotal 255,664.55 **Outstanding Checks Negative Adjustments** 0.00 Differences 0.00 Ending G/L Balance 255,664.55 **Ending Balance** 255,664.55

Difference 0.00

Posting Date	Document Type	Document No.	Description		Amount	Cleared Amount	Difference
Checks							
8/8/2023	Payment	2169	THE OAKS AT SHADY CREEK CDD		6.61	6.61	0.00
11/2/2023	Payment	2206	AMY BROWN		200.00	200.00	0.00
11/2/2023	Payment	2207	JOHN FRANK BENTLEY		200.00	200.00	0.00
11/2/2023	Payment	2208	MICHELLE J. LEBEAU-ELROD		200.00	200.00	0.00
11/2/2023	Payment	2209	ROBIN M. LUSH		200.00	200.00	0.00
11/2/2023	Payment	2210	VIVIAN ROTHSTEIN		200.00	200.00	0.00
11/3/2023	Payment	2211	DEPARTMENT OF ECONOMIC OPPORTY		175.00	175.00	0.00
11/8/2023	Payment	2212	INFRAMARK LLC		3,315.26	3,315.26	0.00
11/8/2023	Payment	2213	MAINSCAPE		5,216.84	5,216.84	0.00
11/8/2023	Payment	2214	POOP 911		172.25	172.25	0.00
11/8/2023	Payment	2215	THE OAKS AT SHADY CREEK CDD		3,476.95	3,476.95	0.00
11/9/2023	Payment	2216	CARLTON LAKES CDD		50.00	50.00	0.00
11/16/2023	Payment	2217	STRALEY ROBIN VERICKER		243.50	243.50	0.00
11/1/2023	Payment	DD131	Payment of Invoice 000451		218.68	218.68	0.00
11/13/2023	Payment	DD128	Payment of Invoice 000466		43.54	43.54	0.00
11/13/2023	Payment	DD129	Payment of Invoice 000467		6,496.00	6,496.00	0.00
11/13/2023	Payment	DD130	Payment of Invoice 000468		245.10	245.10	0.00
Total Checl	ks				20,659.73	20,659.73	0.00
Deposits							
11/8/2023		JE000147	Tax Collector Payments	G/L	6,647.25	6,647.25	0.00
11/17/2023		JE000148	Tax Collector Payments	G/L	35,437.59	35,437.59	0.00
11/22/2023		JE000149	Tax Collector Payments	G/L	13,781.28	13,781.28	0.00
Total Depos	sits				55,866.12	55,866.12	0.00
Outstanding Checks							
11/22/2023	Payment	2218	INFRAMARK LLC		3,287.50	0.00	3,287.50
11/22/2023	Payment	2219	THE OAKS AT SHADY CREEK CDD		25,138.60	0.00	25,138.60
Total Outstanding Checks					28,426.10		28,426.10